



Demystifying natural gas distribution grid decommissioning

Das Energiesystem nach Corona: Irreversible Strukturänderungen - Wie?

12. Internationale Energiewirtschaftstagung
Sebastian Zwickl-Bernhard
09.09.2021





Limited expectations for "green" gas



- Gradual or complete substitution of fossil gas is a myopic approach
 - Current needs 8 billion m^3/yr in Austria
 - Independent of technically available Austrian potentials (Biomethan: 4 billion m^3/yr and hydrogen 2 billion m^3/yr)
 - Theoretically, biomethan could cocer half of the demand in the next 20 years
- Difficult that the quantities of green gas needed for all energy services will be economically available
 - Increase of the demand expected in case of profitable hydrogen production in different sectors (e.g., heavy industry, freight transportation/mobility)
- Further niche applications of hydrogen due to sector coupling and specific industry processes





Scope of this work



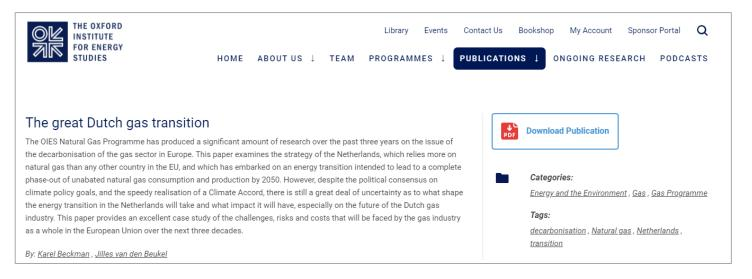
- Demystifying the unique/dominant position of natural gas in the provision of heat services
- Decommissioning of the existing gas distribution grid infrastructure
- Trigger emerging sustainable and high-efficient energy supply alternatives
- No continue repowering of conventional energy technologies
- No maintance of know-business models
- Costs of inaction (e.g., penalties for failing to meet climate targets)





Gasless neighborhoods in Zürich and Utrecht





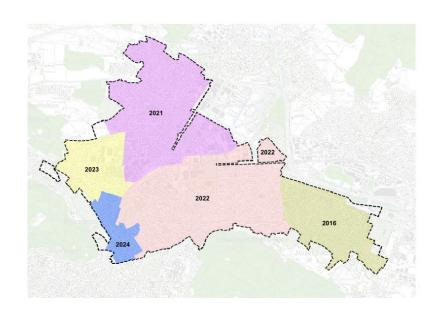






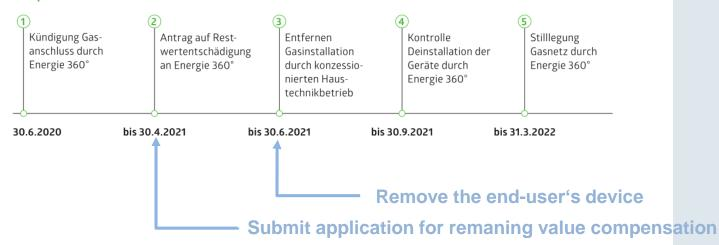
Gas distribution grid decommissioning in Zürich





Practical realization timeline

Zeitplan



Entschädigungstabelle

Remaining value compensation payments according to date of device installation

Zeitpunkt der Geräteinstallation	2002*	2003	2004	2005	2006	2007	2008	2009	2010	2011*
Entschädigung bei Netzstilllegung 2021	5%	10%	15%	20%	25%	30%	35%	40%	45%	50%

https://www.energie360.ch/de/energie-360/wissen/energieplanung/zuerichnord/





Core objective and novelties



- Decommissioning of the natural gas distribution grid and a corresponding natural gas phase-out in the heat supply of an urban neighborhood
- Alternative distribution grid capacities and sector coupling technologies are required to ensure an adequate, but sustainable development in the provision of local heat energy services (low temperature)
- Two different local deep decarbonization pathways:
 - (i) High Electrification and (ii) Expansion of the district heating network
- Introduction of wide-range benefit indicators (qualitative and quantitative)
- Consideration of the increasingly important cooling demand service needs





Methodological and analytical extension





Applied Energy

Volume 282, Part A, 15 January 2021, 116166



Open-source modeling of a low-carbon urban neighborhood with high shares of local renewable generation

Sebastian Zwickl-Bernhard ≥ , Hans Auer



(c) Side by side location of V2 (green), UNI (blue), NEW (magenta), and STA (yellow). Source [46]



(d) Existing distribution grid of gas (yellow), district heating (green) and electricity (red) in the urban neighborhood and its surrounding area. Source: [47]

GUSTO enerGy commUnity SysTem mOdeling GUSTO is a mixed-integer linear program (MILP) for energy system modeling. Thanks to the open-source energy system modeling community it is an extension of the existing open-source model (OSM) urbs[1]. Open Source Made with Python License GPLv3 DOI 10.5281/zenodo.3946098 Objective and scope: The Horizon 2020 openENTRANCE project aims at developing, using and disseminating an open, transparent and integrated modelling platform for assessing low-carbon transition pathways in Europe. openENTRANCE will analyse the new challenges of the energy transition and demonstrate the ability of the project to answer a wide range of questions linked to the energy transition by carrying out case study simulations. This model (as a merger of the two models HEROS and OSCARS) is part of case study 3, which is described as follows: CS3: Need of flexibility - storage: Comparison of the flexibility of pumped hydro storage with batteries for future high-variability power systems caused by a large share of variable renewables. Analyses for the Iberian Peninsula and the Nordic region. Impacts on pan-European level. Key aspects covered: variability, flexibility, decentralisation More information about the case studies of the project can be found here. The model provides a tool for investment decisions as well as for the operational utilization of the generation units, technologies and storage units.

https://github.com/sebastianzwickl/GUSTO

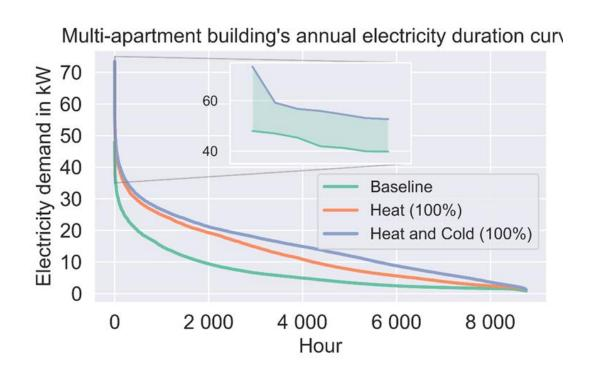


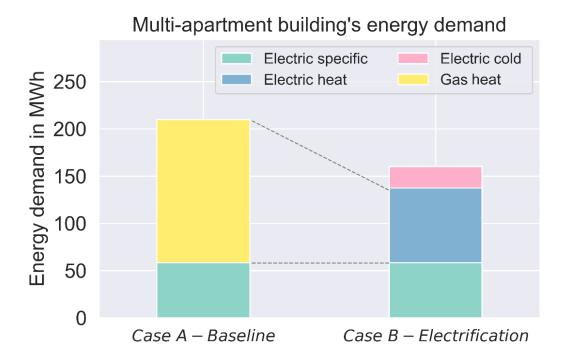


GUSTO enables high temporal resolution



Split existing building stock into different characteristic building types







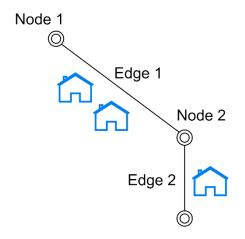
GUSTO's peak load results are inputs for rivus





rivus is an open-source model delevoped by Dorfner (TU Munich) available on GitHub (https://github.com/tum-ens/rivus)

- Bases on graph theory QGIS
- Mixed-integer linear program
- Cost-minimizing multiple-energy carrier network expansion





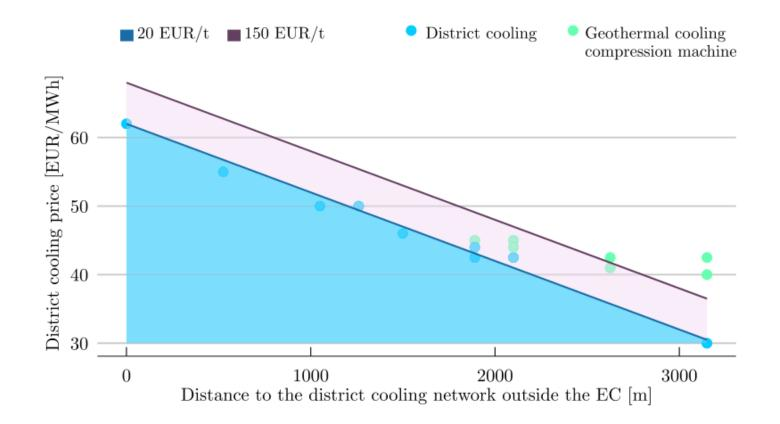




Profitability of network-based energy supply



Consumer connection and network-based energy service provision depends significantly on the distance between consumers and existing networks







"Non-discriminatory right" to be connected





- Electricity supply: coverage and connection obligation for each consumer
- Connection costs socialized into the grid tariff and paid by all consumers

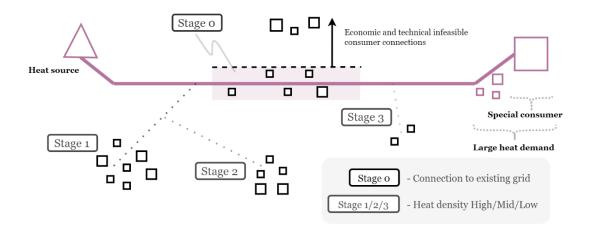




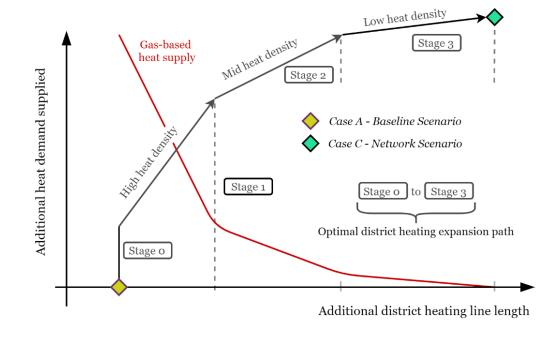
Extension: Non-linear network expansion path



(a) District heating network expansion path depending on heat density



(b) Non-linear relation between the district heating network and gas-based heat supply





Objective function extension by penalty costs



$$\pi = f\left(\sum_{i} \xi_{i}^{dh}\right) \quad \Rightarrow \text{Non-linear relation between district heating network and gas-based supply}$$

$$\sum_{i} \xi_{i}^{dh} \leq \xi_{s}^{dh, max} \quad \Rightarrow \text{Discrete district heating network expansion (=optimal pathway)}$$

$$\Rightarrow \text{SOS2 variables}$$

- → Discrete district heating network expansion (=optimal pathway)
- → SOS2 variables

$$\bar{costs} = costs^{cap} + costs^{eos}$$

→ Extension of the objective function by economies of scale

$$costs^{eos} = \sum_{\tau} \alpha_{\tau} \cdot \pi \cdot h \cdot r^{\tau} \cdot \Delta_{\tau}^{CO_2} \cdot p_{\tau}^{CO_2}$$

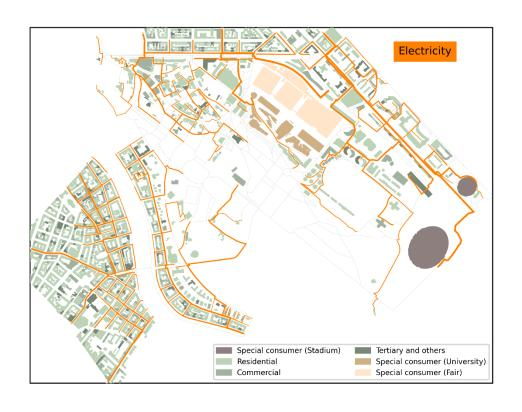
→ Penalty costs for failing to meet climate targets

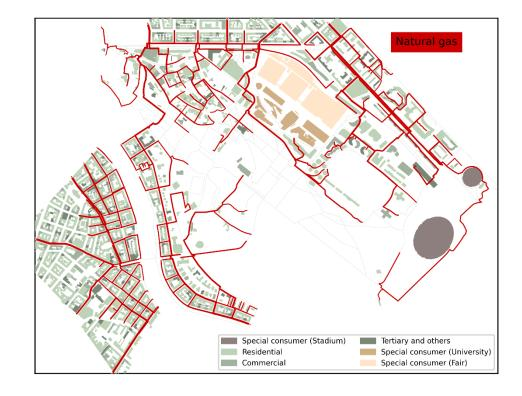




Result representation in the baseline scenario



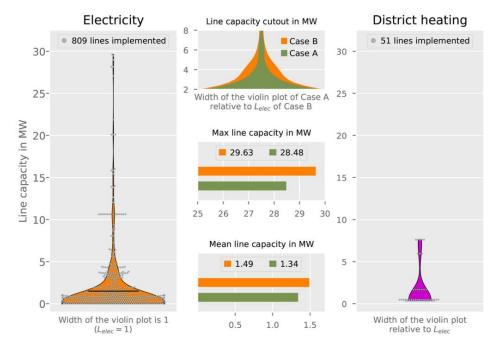


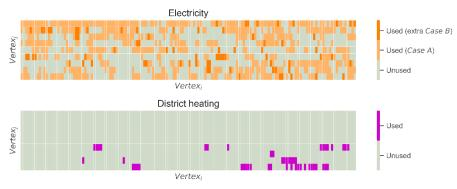


Decarbonization pathway results

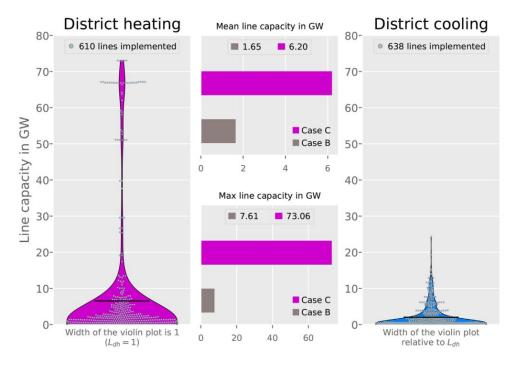


Case B – High Electrification





Case C - Network







This presentation is licensed under a Creative Commons Attribution 4.0 International License

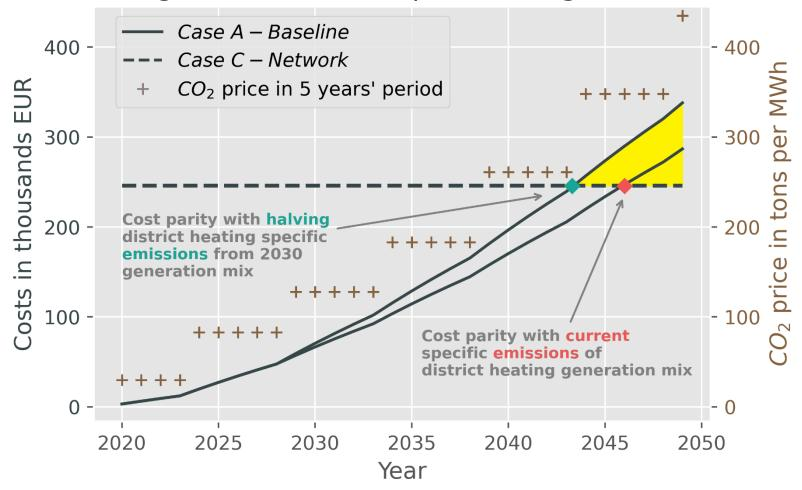




End-user cost parity between 2043 and 2046



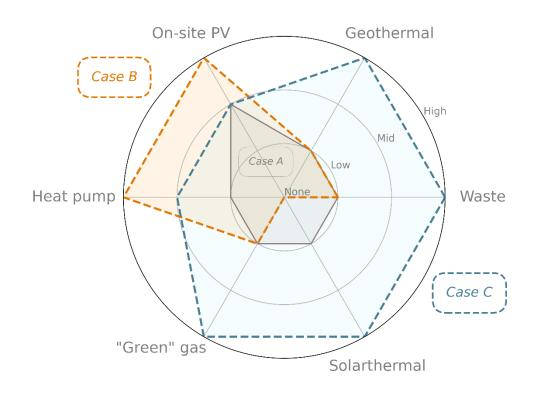
Average end-user costs per building until 2050

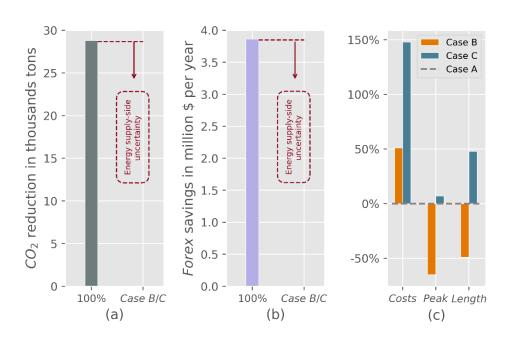




Result comparison with benefit indicators









Conclusions and outlook



- Deep decarbonization of local multiple-energy carrier systems is possible, without being dependent on the existing gas network infrastructure
- Possible stranded assets (also at the gas end-user level) must not play a decisive role, especially since the trade-off analyses in this work show that alternative scenarios of lower/zero-emission energy service provision are even more economical in the longer term since the CO2 price is expected to increase in the next decades
- Future work: energy generation technology mix feeding into the district heating grid (waste incineration + seasonal heat storage) and the local mobility service needs

 This presentation is licensed under







Sebastian Zwickl-Bernhard

TU Wien Energy Economics Group – EEG Gußhausstraße 25-29/E 370-3 1040 Vienna, Austria

zwickl@eeg.tuwien.ac.at www.eeg.tuwien.ac.at

Zwickl-Bernhard & Auer, *Energy*, (2021). doi: 10.1016/j.energy.2021.121805

